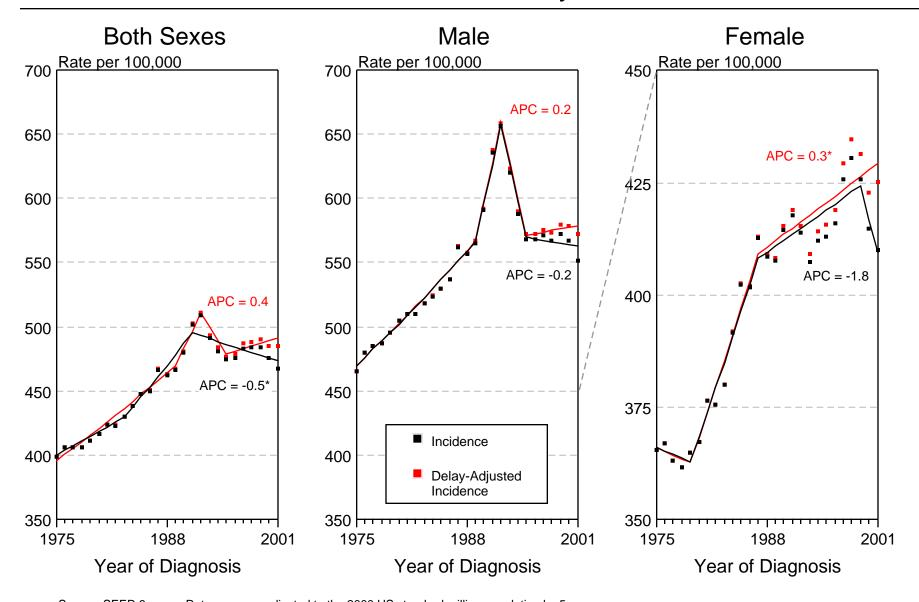
SEER Incidence and Delay Adjusted Incidence Rates+ All Cancer Sites, By Sex



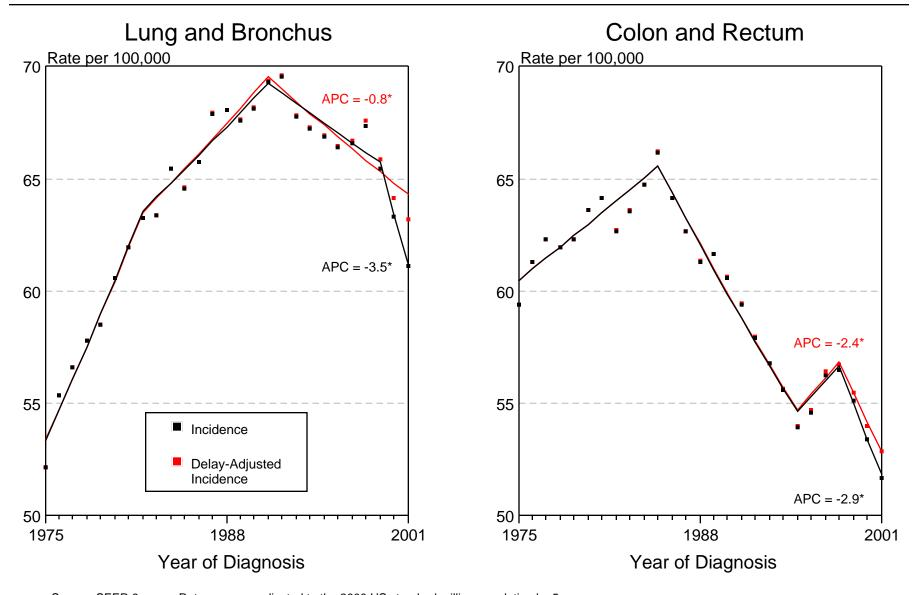
⁺ Source: SEER 9 areas. Rates are age-adjusted to the 2000 US standard million population by 5-year age groups.

Regression lines and the APCs are calculated using the Joinpoint Regression Program Version 2.7, September 2003, National Cancer Institute.

The APC is the Annual Percent Change for the regression line segments. The APC shown on the graph is for the most recent trend.

^{*} The APC is significantly different from zero (p < 0.05).

SEER Incidence and Delay Adjusted Incidence Rates+ Both Sexes



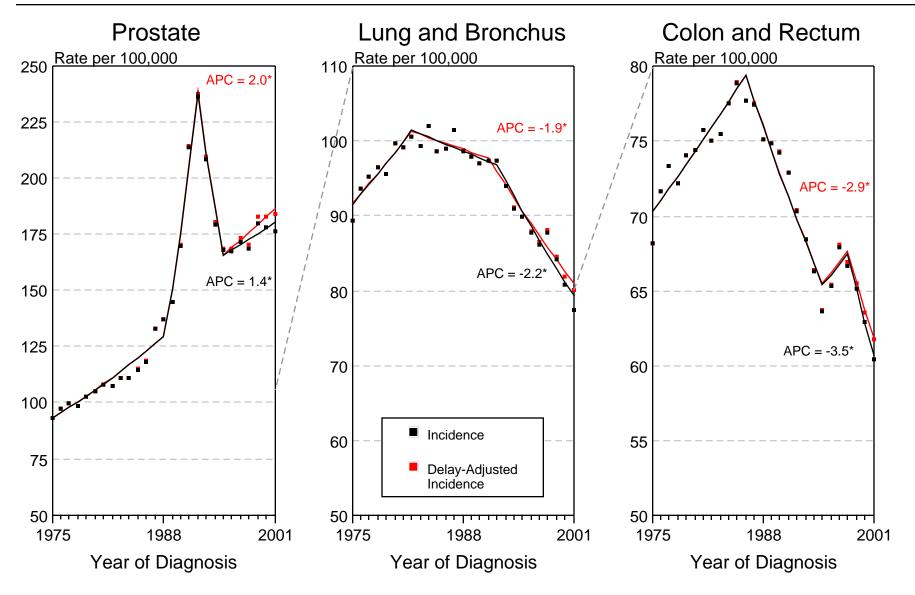
⁺ Source: SEER 9 areas. Rates are age-adjusted to the 2000 US standard million population by 5-year age groups.

Regression lines and the APCs are calculated using the Joinpoint Regression Program Version 2.7, September 2003, National Cancer Institute.

The APC is the Annual Percent Change for the regression line segments. The APC shown on the graph is for the most recent trend.

^{*} The APC is significantly different from zero (p < 0.05).

SEER Incidence and Delay Adjusted Incidence Rates⁺ Males



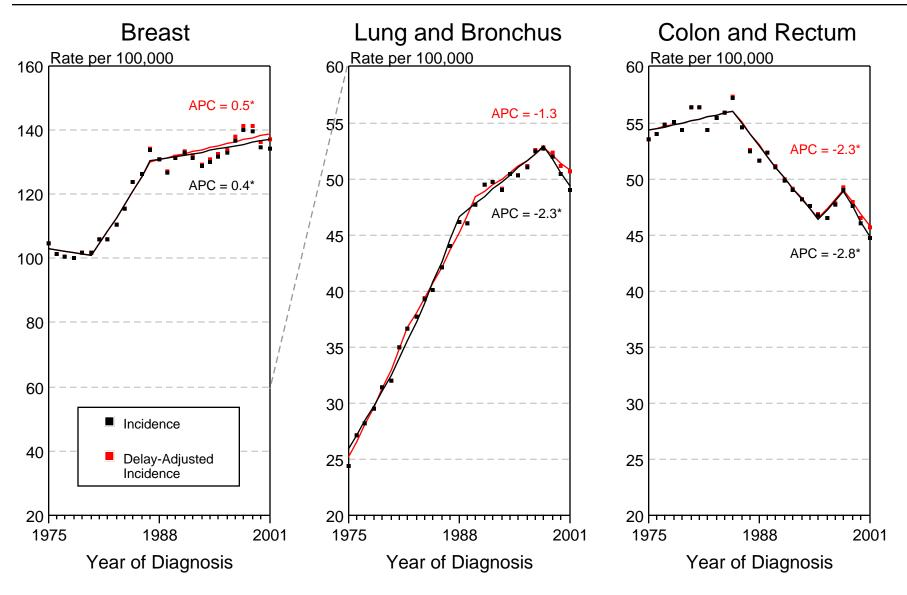
⁺ Source: SEER 9 areas. Rates are age-adjusted to the 2000 US standard million population by 5-year age groups.

Regression lines and the APCs are calculated using the Joinpoint Regression Program Version 2.7, September 2003, National Cancer Institute.

The APC is the Annual Percent Change for the regression line segments. The APC shown on the graph is for the most recent trend.

^{*} The APC is significantly different from zero (p < 0.05).

SEER Incidence and Delay Adjusted Incidence Rates⁺ Females



⁺ Source: SEER 9 areas. Rates are age-adjusted to the 2000 US standard million population by 5-year age groups.

Regression lines and the APCs are calculated using the Joinpoint Regression Program Version 2.7, September 2003, National Cancer Institute.

The APC is the Annual Percent Change for the regression line segments. The APC shown on the graph is for the most recent trend.

^{*} The APC is significantly different from zero (p < 0.05).